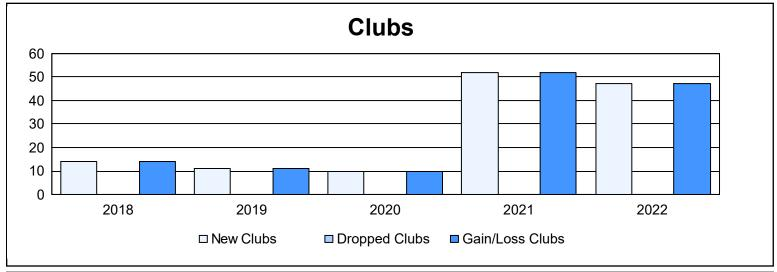
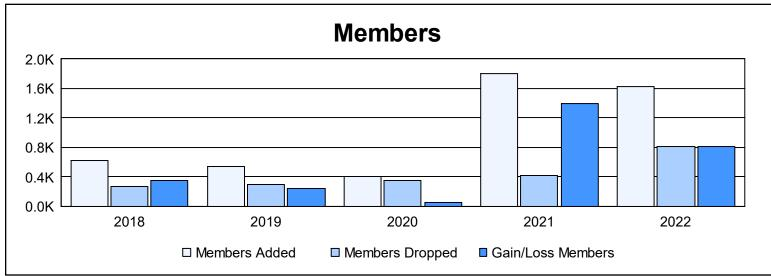
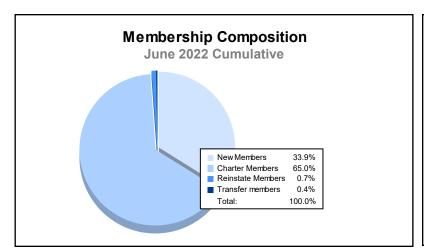
District 325 P

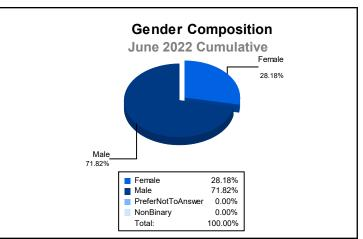
As of June 2022 Cumulative

| Year | New Clubs | Dropped Clubs | Gain/ Loss Clubs | New Members | Charter Members | Reinstate Members | Transfer Members | Total Member Added | Total Members Dropped | Gain/ Loss Members |
|-----------|--------------|------------------|------------------------|----------------|--------------------|----------------------|---------------------|--------------------------|-----------------------------|--------------------------|
| 2017-2018 | 14 | 0 | 14 | 240 | 367 | 9 | 1 | 617 | 266 | 351 |
| 2018-2019 | 11 | 0 | 11 | 199 | 313 | 26 | 0 | 538 | 291 | 247 |
| 2019-2020 | 10 | 0 | 10 | 143 | 254 | 9 | 1 | 407 | 355 | 52 |
| 2020-2021 | 52 | 0 | 52 | 509 | 1,284 | 9 | 3 | 1,805 | 415 | 1,390 |
| 2021-2022 | 47 | 0 | 47 | 551 | 1,057 | 11 | 6 | 1,625 | 809 | 816 |
| Average | 27 | 0 | 27 | 328 | 655 | 13 | 2 | 998 | 427 | 571 |









MBR0065 Page 2 of 2 4/10/2023 8:13:37AM